Afghanistan

-DRA

| High TB burden |

Population 2010 (millions)

31

		Rate
Estimates of burden * 2010	Number (thousands)	(per 100 000 pop)
Mortality (excluding HIV)	12 (8.6–16)	38 (27–50)
Prevalence (incl HIV)	110 (51–180)	352 (162-578)
Incidence (incl HIV)	59 (49–71)	189 (155–226)
Incidence (HIV-positive)		
Case detection, all forms (%)	48 (39–57)	

Case notifications 2010				
New cases		(%) Retreatment cases		(%)
Smear-positive	12 947	(48) Relapse	1 116	(84)
Smear-negative	4 479	(17) Treatment after failure	147	(11)
Smear unknown	2 606	(10) Treatment after default	62	(5)
Extrapulmonary	6 248	(23) Other		
Other	633	(2)		
Total new	26 913	Total retreatment	1 325	
Total < 15 years	642			

Total new and relapse	28 029	(99% of total)
Total cases notified	28 238	

Drug regimens	
Rifampicin used throughout treatment	No
% of patients treated with fixed-dose combinations (FDCs)	100
Paediatric formulations procured	Yes

Treatment success rate 2009 (%)

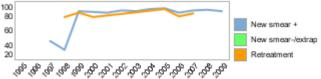
New smear-positive 86

New smear-negative/extrapulmonary

Retreatment

Treatment success rate (%)

DST (per 5 million population)

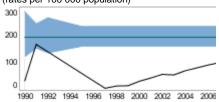


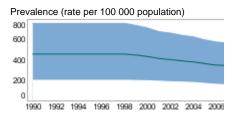
MDR-TB, Estimates among notified cases *	
% of new TB cases with MDR-TB	6.1 (3.5–10)
% of retreatment TB cases with MDR-TB	8.3 (1.7–21)
Estimated MDR-TB cases among new pulmonary TB cases notified in 2010	1 300 (720–2 100)
Estimated MDR-TB cases among retreated pulmonary TB cases notified in 2010	110 (23–280)

MDR-TB reported cases 2010	New	Retreat- ment	Total
Cases tested for MDR-TB	238	34	272
% of notified tested for MDR-TB	<1	3	<1
Confirmed cases of MDR-TB	13	6	19
MDR-TB patients started treatment			0
Laboratories	2009	2010	2011
Smear (per 100 000 population)	1.9	1.9	1.9
Culture (per 5 million population)	0	0.2	0.6

Tuberculosis

Incidence (HIV+TB in orange), notifications (black) (rates per 100 000 population)



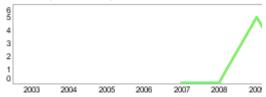


Mortality excluding HIV

(rate per 100 000 population)

1990 1992 1994 1996 1998 2000 2002 2004 2006

TB/HIV 2010
TB patients with known HIV status
% of TB patients with known HIV status
TB patients that are HIV-positive
% of tested TB patients that are HIV-positive
% HIV-positive TB patients started on CPT
% HIV-positive TB patients started on ART
HIV-positive people screened for TB
HIV-positive people provided with IPT
CPT (orange) and ART (green) for HIV-positive TB patients (



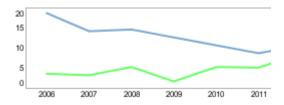
Financing	2011
Total budget (US\$ millions)	9
Available funding (US\$ millions)	5
% of budget funded	58
% available funding from domestic sources	7
% available funding from Global Fund	69
NTP Budget (blue) and available funding (green) (US	\$ millior

0

0

0

Second-line DST available	Outside country
National Reference Laboratory	Yes



Generated: August 28, 2011

^{*} Ranges represent uncertainty intervals