West Bank and Gaza Strip



Tuberculosis

Population 2010 (millions)

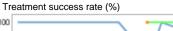
		Rate
Estimates of burden * 2010	Number (thousands)	(per 100 000 pop)
Mortality (excluding HIV)	0.055 (0.046-0.064)	1.4 (1.1–1.6)
Prevalence (incl HIV)	0.45 (0.21-0.72)	11 (5.1–18)
Incidence (incl HIV)	0.2 (0.17-0.23)	4.9 (4.3-5.6)
Incidence (HIV-positive)		
Case detection, all forms (%)	16 (13–18)	

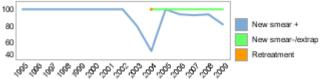
Case notifications 2010			
New cases		(%) Retreatment cases	(%)
Smear-positive	13	(42) Relapse	0
Smear-negative	6	(19) Treatment after failure	0
Smear unknown	0	(0) Treatment after default	0
Extrapulmonary	12	(39) Other	0
Other	0	(0)	
Total new	31	Total retreatment	0
Total < 15 years	3		

Total new and relapse	31	(100% of total)
Total cases notified	31	

Drug regimens	
Rifampicin used throughout treatment	Yes
% of patients treated with fixed-dose combinations (FDCs)	0
Paediatric formulations procured	Yes

Treatment success rate 2009 (%)	
New smear-positive	82
New smear-negative/extrapulmonary	100
Potrootmont	

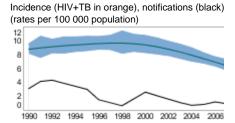


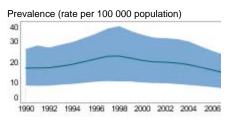


MDR-TB, Estimates among notified cases *	
% of new TB cases with MDR-TB	3.4 (0.80-6.0)
% of retreatment TB cases with MDR-TB	21 (7.3–34)
Estimated MDR-TB cases among new pulmonary TB cases notified in 2010	0.65 (0.15–1.1)
Estimated MDR-TB cases among retreated pulmonary TB cases notified in 2010	0 (0–0)

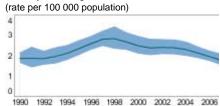
MDR-TB reported cases 2010	New	Retreat- ment	Total
Cases tested for MDR-TB	0	0	0
% of notified tested for MDR-TB	0		0
Confirmed cases of MDR-TB	0	0	0
MDR-TB patients started treatment			0
Laboratoria	2000	2040	0044

Laboratories	2009	2010	2011
Smear (per 100 000 population)	0.1	1.6	1.5
Culture (per 5 million population)	1.3	1.2	0
DST (per 5 million population)	0	0	0

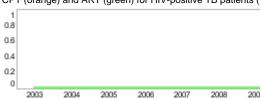




Mortality excluding HIV



TB/HIV 2010
TB patients with known HIV status
% of TB patients with known HIV status
TB patients that are HIV-positive
% of tested TB patients that are HIV-positive
% HIV-positive TB patients started on CPT
% HIV-positive TB patients started on ART
HIV-positive people screened for TB
HIV-positive people provided with IPT
CPT (orange) and ART (green) for HIV-positive TB patients (



Financing	20)11
Total budget (US\$ millions)		1
Available funding (US\$ millions)		<1
% of budget funded		40
% available funding from domestic sources		8
% available funding from Global Fund		92

Second-line DST available	No	
National Reference Laboratory	Yes	

2				_	
1.5					
1			\nearrow		
0.5		/			_
0.5 0	_	_/			

Generated: August 28, 2011

^{*} Ranges represent uncertainty intervals