Qatar



Tuberculosis

Population 2010 (millions)


		Rate
Estimates of burden * 2010	Number (thousands)	(per 100 000 pop)
Mortality (excluding HIV)	0.037 (0.033-0.044)	2.1 (1.9-2.5)
Prevalence (incl HIV)	0.79 (0.21-1.4)	45 (12–77)
Incidence (incl HIV)	0.67 (0.58-0.75)	38 (33-43)
Incidence (HIV-positive)		
Case detection, all forms (%)	87 (77–100)	

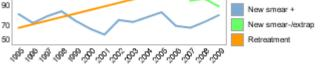
Case notifications 2010			
New cases		(%) Retreatment cases	(%)
Smear-positive	223	(38) Relapse	0
Smear-negative	101	(17) Treatment after failure	0
Smear unknown	0	(0) Treatment after default	0
Extrapulmonary	256	(44) Other	0
Other	0	(0)	
Total new	580	Total retreatment	0
Total < 15 years	2		

Total new and relapse	580	(100% of total)
Total cases notified	580	

Drug regimens	
Rifampicin used throughout treatment	Yes
% of patients treated with fixed-dose combinations (FDCs)	100
Paediatric formulations procured	Yes

Treatment success rate 2009 (%)	
New smear-positive	80
New smear-negative/extrapulmonary	89
Retreatment	

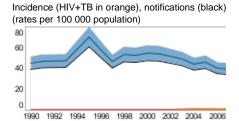


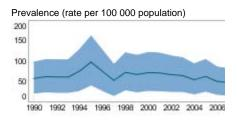


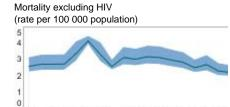
MDR-TB, Estimates among notified cases *	
% of new TB cases with MDR-TB	1.2 (0.30-3.1)
% of retreatment TB cases with MDR-TB	
Estimated MDR-TB cases among new pulmonary TB cases notified in 2010	

Estimated MDR-TB cases among retreated pulmonary TB cases notified in 2010

		Retreat-	
MDR-TB reported cases 2010	New	ment	Total
Cases tested for MDR-TB	324	0	324
% of notified tested for MDR-TB	56		56
Confirmed cases of MDR-TB	4	0	4
MDR-TB patients started treatment			4
Laboratories	2009	2010	2011
Smear (per 100 000 population)	<0.1	<0.1	<0.1
Culture (per 5 million population)	3.1	2.8	2.7
DST (per 5 million population)	3.1	2.8	2.7

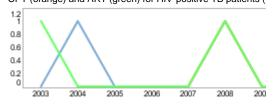






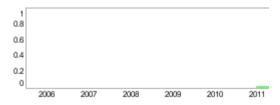
1990 1992 1994 1996 1998 2000 2002 2004 2006

TB/HIV 2010
TB patients with known HIV status
% of TB patients with known HIV status
TB patients that are HIV-positive
% of tested TB patients that are HIV-positive
% HIV-positive TB patients started on CPT
% HIV-positive TB patients started on ART
HIV-positive people screened for TB
HIV-positive people provided with IPT
CPT (orange) and ART (green) for HIV-positive TB patients (



Financing	2011
Total budget (US\$ millions)	
Available funding (US\$ millions)	0
% of budget funded	
% available funding from domestic sources	
% available funding from Global Fund	
NTP Budget (blue) and available funding (green) (US\$	millior

Second-line DST available	In and outside country
National Reference Laboratory	Yes



Generated: August 28, 2011

^{*} Ranges represent uncertainty intervals