Yemen



Tuberculosis

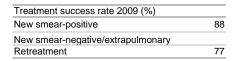
Population	2010	(millions)	١
-------------------	------	------------	---

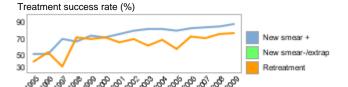
Estimates of burden * 2010	Number (thousands)	Rate (per 100 000 pop)
Mortality (excluding HIV)	1.4 (0.86–2.2)	5.9 (3.6–9.4)
Prevalence (incl HIV)	17 (6.5–29)	70 (27–121)
Incidence (incl HIV)	12 (9.6–14)	49 (40-58)
Incidence (HIV-positive)		
Case detection, all forms (%)	74 (64–93)	

Case notifications 2010				
New cases		(%) Retreatment cases		(%)
Smear-positive	3 584	(42) Relapse	304	(69)
Smear-negative	1 761	(20) Treatment after failure	44	(10)
Smear unknown	552	(6) Treatment after default	63	(14)
Extrapulmonary	2 715	(32) Other	27	(6)
Other	0	(0)		
Total new	8 612	Total retreatment	438	
Total < 15 years	166			

Total new and relapse	8 916	(99% of total)
Total cases notified	9 050	

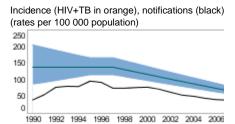
Drug regimens	
Rifampicin used throughout treatment	Yes
% of patients treated with fixed-dose combinations (FDCs)	100
Paediatric formulations procured	Yes

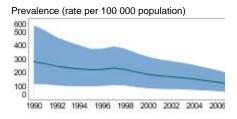




MDR-TB, Estimates among notified cases *	
% of new TB cases with MDR-TB	2.9 (1.7-4.9)
% of retreatment TB cases with MDR-TB	11 (4.3–23)
Estimated MDR-TB cases among new pulmonary TB cases notified in 2010	170 (100–290)
Estimated MDR-TB cases among retreated pulmonary TB cases notified in 2010	49 (19–100)

MDR-TB reported cases 2010	New	Retreat- ment	Total
Cases tested for MDR-TB	89	34	123
% of notified tested for MDR-TB	1	8	1
Confirmed cases of MDR-TB	3	1	4
MDR-TB patients started treatment			0
Laboratories	2009	2010	2011
Smear (per 100 000 population)	1.1	0.8	1.0
Culture (per 5 million population)	0.9	0.8	0.8
DST (per 5 million population)	0.4	0.4	0.4



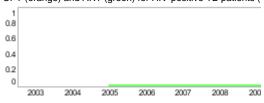


Mortality excluding HIV (rate per 100 000 population)

1990 1992 1994 1996 1998 2000 2002 2004 2006

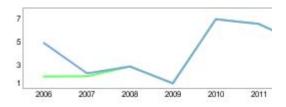
TB/HIV 2010
TB patients with known HIV status
% of TB patients with known HIV status
TB patients that are HIV-positive
% of tested TB patients that are HIV-positive
% HIV-positive TB patients started on CPT
% HIV-positive TB patients started on ART
HIV-positive people screened for TB
HIV-positive people provided with IPT
CPT (orange) and ART (green) for HIV-positive TB patients (

10



Financing	2011
Total budget (US\$ millions)	7
Available funding (US\$ millions)	7
% of budget funded	100
% available funding from domestic sources	13
% available funding from Global Fund	87
NTP Budget (blue) and available funding (green) (US	S\$ millior

Second-line DST available	No	
National Reference Laboratory	Yes	



Generated: August 28, 2011

^{*} Ranges represent uncertainty intervals