Key Figures - From January to June 2021



Children Admitted

Deaths

Defaulted Defaulted rate

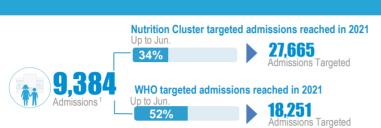
8.639 Discharged

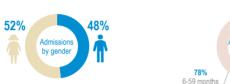
Children cured Cured rate Death rate 2,273 in Jun. 2443 in Jun. **2098** in Jun. 2% in Jun. 92% in Jun. **39** in Jun. **131**in Jun. **5**% in Jun.

Service Utilization January-June

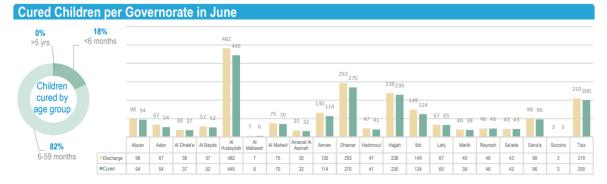
From January to June 9,384 children have received life-saving services in WHOsupported TFCs, of which 1,972 (21%) are children under 6 months. The quality of service is evidenced by the decrease in the default rate and death rate.in June, the cured rate Reached 93%, the default rate was 5% and the death rate was only 2%.

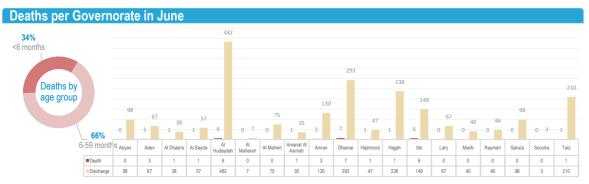
Behind each child, a caregiver was counselled on IYCF best practices, 9,384 caregivers in total. Each caregiver received 10 counselling sessions per hospital stay. In 2021, 9,384 counselling sessions were conducted in TFCs. The increase of equitable access and utilization of quality preventive nutrition services in TFCs, such as IYCF counselling is evidenced by the decrease in the relapse rate, at 2% on average per month, throughout the 2021.

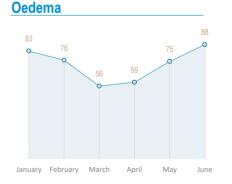




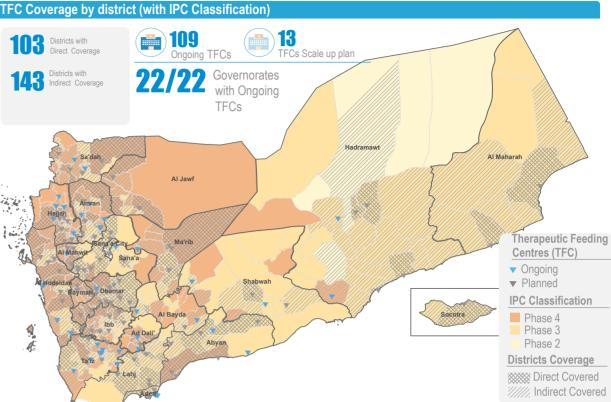


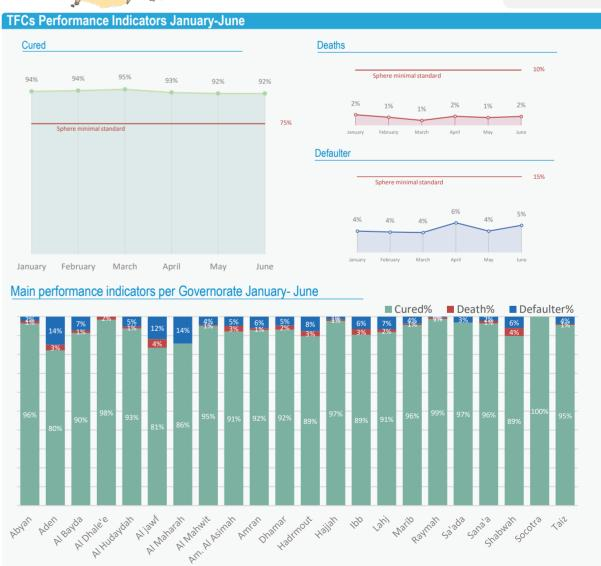












Creation Date: 29-Jul-21 Disclaimer: The boundaries and names shown and the designations used on this map do not imply the expression of any opinion whatsoever on the part of WHO concerning the legal status of any country, territory, city or area or of its authorities, or concerning the delimitation of its frontiers or boundaries. Reasonable precautions have been taken by WHO to produce this map. The responsibility for its interpretation and use lies with the user. In no event shall the World Health Organization be liable for damages arising from its use.